




LUX METER FT3424

Environmental measuring instruments

Broad coverage from low to high illuminance

Measure at 0.01 *lx* resolution to a maximum of 200,000 *lx*



Support for measurement of 1 lx makes the FT3424 ideal for low-illuminance measurement

20 *lx* range measurement resolution **0.01** lx

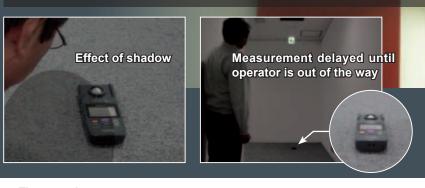






1. Timer hold function

Retain the measured value after a user-configured amount of time has elapsed from the time the TIMER key is pressed. In this way, you can time measurement to occur after you have moved away from the lux meter so that measurement is not affected by clothing, shadows, etc.



Timer settings


Select from 5 / 10 / 15 / 20 / 30 / 45 / 60 sec.

Remaining time display Counts down with timer.



After the set time has elapsed The measured value is retained. \rightarrow The backlight turns on and the beep sounds for 3 sec.

2. Measurement with sensor and display units undocked



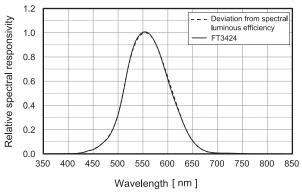


Relative Spectral Response Characteristics in the Visible Spectrum

The backlight turns on automatically whenever a measured value is retained in a low-illuminance

environment.

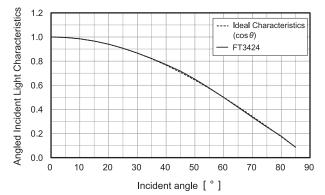
Human perception of brightness ranges from 380 nm to 780 nm in the wavelength and is the maximum at 555 nm. The International Commission on Illumination (CIE) has established comparative standards for luminosity, setting the maximum perception for 1 and indicating the amount of perception of each wavelength by the relative value, and calculating the average of many people. In this instrument, the relative spectral response characteristics are close to the comparative standards for luminosity.



Angled Incident Light Characteristics

It is known that the luminance is proportional to the cosine of the incident angle of light (the cosine law). In this instrument, the shape of the light sensor, hook etc. is

so made that it can follow the cosine law closely.



Graph illustrates typical characteristics. Characteristics exhibited by individual products may vary slightly.

DIN Class B and JIS Class AA compliant for optimal reliability



Key feature



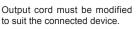
When making measurements at numerous locations, this feature lets you save values on the spot and then create a report later in the office at your convenience.

Key feature

Record variations in illuminance with D/A output. (Use a commercially available USB power adapter to supply power for extended periods of time.)



Output voltage 2 V/ range f.s.





Hioki Voltage Logger LR5042

Record interval data using computer communications software.



USB connection

Memory function makes multipoint measurement a breeze

Save in the field

Memory function (up to 99 values) Save measured values for multiple measurement locations in the instrument's internal memory on the spot for later display at your convenience.



Data communications functionality Transfer data saved in the instrument's internal memory to a computer via a USB connection. Data can be saved as a text file.





Other software functionalities

- Display graphs and save files for user-specified time intervals. (Data can also be saved manually.)
- Display measured values on a computer screen in real time.

Operating Environment Interface: USB OS: Windows 8,7, Vista (SP1 or later)



Specifications

Classification	DIN 5032-7: 1985 class B			
	JIS C 1609-1: 2006 general AA class			
Light receiving element	Silicon photodiode			
Display	Display: 4 digit, 2000 count LCD			
	Display unit: <i>lx</i> (lux)			
	Display update rate: 500 ms ±20 ms			
Measurement ranges	Range	Measurement range	Display step	
	20 <i>lx</i>	0.00 lx to $20.00 lx$		
	200 lx	0.0 lx to 200.0 lx	1 count/step	
	2000 lx	0 <i>lx</i> to 2000 <i>lx</i>		
	20000 lx	00 lx to 20000 lx	10 counts/step	
	200000 lx	000 lx to 200000 lx	100 counts/step	
Range selection	Auto/Manual			
Linearity	$\pm 2\%$ rdg. (Multiply by 1.5 for display values in excess of 3000 lx.)			
Accuracy guarantee conditions	Sensor unit and display unit must bear the same collation number.			
Accuracy guarantee for temperature and humidity	21°C to 27°C (69.8°F to 80.6°F), 75% RH or less (non-condensing)			
Temperature characteristics	±3% rdg.			
Humidity characteristics	±3% rdg.			
Accuracy warranty period	2 years			
Response time	Auto range: within 5 seconds			
	Manual range: within	2 seconds		
Power supply	AA/LR6 alkaline battery × 2			
	R6 Manganese battery × 2			
	USB bus power 5V DC			
Continuous battery operation time	Approx. 300 hours (w	hen using AA alkaline batte	eries)	
Auto-power off	Turns off the instrument 10 min. ±1 min. after the last key operation			
	(can be canceled).			
Operating temperature and humidity		o 104°F), 80% RH or less (
Storage temperature and humidity	-20°C to 50°C (-4°F to	o 122°F), 80% RH or less (1	non-condensing)	
Operating environment	Indoors, pollution degree 2, altitude up to 2000 m (6562-ft.)			
Applicable standards	Safety: EN61010, EM	C: EN61326		
Standard compliance	DIN 5032-7: 1985 class B			
	JIS C 1609-1: 2006 ge	neral AA class		
Dustproof and waterproof	IP40 (EN60529)			
Dimensions and mass		× 39D mm (3.07" W × 6.69		
	Approx. 310 g (10.9 oz.) (including the batteries)			
Accessories	Instruction Manual ×1, AA/LR6 alkaline battery ×2, Sensor cap (with strap) ×1,			
	Carrying case (soft) ×1, Strap ×1, USB cable (0.9 m) ×1,			
	CD-R (USB driver, dedicated computer application software, and			
	communications specifications) ×1			

Oblique incident light characteristics

Angle	Deviation from cosine characteristics	
30°	±2%	
60°	±7%	
80°	±25%	

Output specifica	tions
Output method	D/A output
Output level	2 V/range f.s.

Resolution

Range	Output rate
20 <i>lx</i>	1 mV DC/ 0.01 lx
200 <i>lx</i>	1 mV DC/ 0.1 <i>lx</i>
2000 <i>lx</i>	1 mV DC/ 1 <i>lx</i>
20000 lx	1 mV DC/ 10 lx
200000 <i>lx</i>	1 mV DC/ 100 lx

Output update rate	500 ms ±20 ms	
Output accuracy	±1% rdg. ±5 mV	
	(at output rate)	
Output resistance	1.1 k Ω or less	

Soft carrying case (included accessory) For storing the FT3424.



Options

Connection Cable L9820



Use when positioning the sensor unit and display unit separately during use.



Output Cord 9094

Required when using the instrument's output function (length: 1.5 m)



C0202 (Soft case)

Handy for storing the instrument with the Output Cord 9094, USB cable, and Connection Cable L9820.

145W x 210H x 70D mm (5.7" W × 8.27" H × 2.76" D)

C0201 (Semi-hard case)



Stores the Output Cord 9094 and a USB cable.

137W x 193H x 69D mm (5.4" W × 7.60" H × 2.72" D)

FT3424E2-48E Printed in Japan



HIOKI E.E. CORPORATION

HEADQUARTERS:

 HEADQUARTERS:
 E-THRM: 1.05-12

 81 Koizumi, Ueda, Nagano, 386-1192, Japan
 TEL +81-268-28-0568

 TEL +81-268-28-0562
 FAX +81-268-28-0568

 http://www.hioki.com / E-mail: os-com@hioki.co.jp
 TEL +65-6634-7677

 FAX +65-6634-7477
 E-mail: info-sg@hioki.com.sg

HIOKI (Shanghai) SALES & TRADING CO., LTD.: TEL +86-21-63910090 FAX +86-21-63910360

http://www.hioki.cn / E-mail: info@hioki.com.cn

HIOKI INDIA PRIVATE LIMITED: TEL +91-124-6590210 FAX +91-124-6460113 E-mail: hioki@hioki.in

 HIOKI USA CORPORATION:
 HIOKI KOREA CO., LTD.:

 TEL +1-609-409-9109
 FAX +1-609-409-9108
 TEL +82-42-936-1281

 http://www.hiokiusa.com / E-mail: hioki@hiokiusa.com
 TEL +82-42-936-1281
 FAX +82-42-936-1284

All information correct as of Aug. 22, 2014. All specifications are subject to change without notice.

Note: Company names and Product names appearing in this catalog are trademarks or registered trademarks of various companies.

DISTRIBUTED BY

Carrying case